

<u>Function, Form & Fashion</u>

Cleaning & Maintenance

AQUASTONE™ BATHTUBS



Warnings

Detergents that contain alcohol, strong acids and acetones must not be used to treat the AquaStone™ surfaces.

If one of the above mentioned substances come into contact with the material, we recommend cleaning the surface immediately with plenty of water and detergent to avoid the formation of permanent stains. Ensure not to use colored detergents which could leave pigment residues.

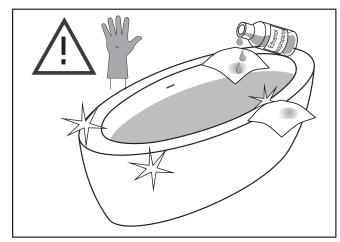
Avoid contact between the material and products with high coloring power such as nail varnish, hair dyes, self-tanning products, etc., and oil-based products (hair oil and conditioner), because they could cause permanent stains.

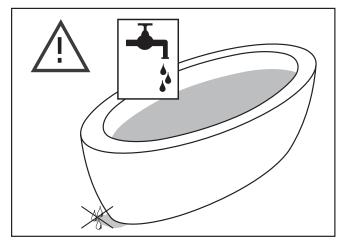
Do not use cloths or pads containing metal wire.

Recommended products


Soft cotton cloths of a "natural multi-purpose" type

- Abrasive sponges like "Scotch-Brite©" (depicted overleaf) or similar.
- Ammonia-based detergents1 (e.g. LYSOFORM)
- Slightly abrasive cream-based detergents (e.g. CIF, Mr. Clean, Fantastik, etc.)
- Descaling agents (e.g. VIAKAL)
- Bleach





aquatica



E: info@aquaticaplumbing.com

aquatica[®] <u>Function, Form & Fashion</u> Cleaning & Maintenance

AQUASTONE™ BATHTUBS

Daily cleaning

are commonly used.

AquaStone™ bathtubs are easy to clean and maintain. It is sufficient to clean AquaStone™ bathtubs with dishwashing soap, water and sponge. Other common household detergents can also be used to remove most of the dirt and stains that might accumulate on the surface. Abrasive sponges like "Scotch-Brite[®]" (depicted at right)

The above simple steps will ensure that the original matt finish, distinguished feature of AquaStone™, will retain in its original condition with it's pleasant to touch velvety-smooth texture.

Limescale residue



Remove limescale deposits with a cloth or a sponge, using a descaling agent (same as for descaling pots, coffee machines etc). In the case of tough deposits, repeat the operation, leaving the descaling detergent to act for a maximum of 5 minutes. Rinse with hot water and dry with a soft cloth.

Coloring substance residue

Remove stains with a cloth or a sponge, using a slightly abrasive detergent. In the case of tough stains, repeat the operation using bleach. Rinse with hot water and dry with a soft cloth.

Small Burns

Small burns and nicotine residues can be reduced/removed by rubbing with a cloth or a sponge, using a slightly abrasive detergent or some bleach. Rinse with hot water and dry with a soft cloth.

Extraordinary cleaning

In order to maintain the initial color of the material, we suggest that you periodically apply a solution composed of 34 bleach and 14 water, leaving it to act for a maximum of few hours. Rinse with hot water and dry with a soft cloth.

Restoration of the surface

If stains cannot be removed by any of the above described methods, or if there are signs of abrasion or superficial notches, abrasive Scotch-Brite® or comparable sponge (hard abrasive sponge, 150 FEPA (EU), 120 USA/ CANADA finish) should be used.

Matt surfaces

Rub down the surface with the abrasive (Scotch-Brite® or similar) sponge by using circular movements. Dampen the sponge with water.

Glossy surfaces

After rubbing down with the abrasive sponge, the treated surface must be polished with the aid of a polishing paste and a soft cloth. You can use polishing pastes used for fine car buffing.

In the event of damage that cannot be repaired using the abrasive sponge, contact Aquatica Service & Support via e-mail, online chat or phone.

aquatica